

Year 4

Decimals


Name

Each hundred grid represents one whole. What fraction of each grid is shaded?





Shade 7 hundredths of this grid.





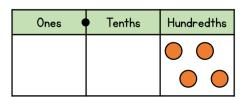
2 marks

I mark

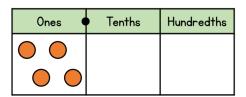
Draw lines to match each place value grid to the correct number.

Ones	Tenths	Hundredths
	0	

4



0.04



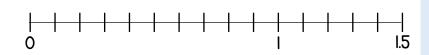
0.4



2 marks

Draw lines to show where each number would go on the number line.

1.2



3 marks

4	Teddy	makes	a	number	using	counters
---	-------	-------	---	--------	-------	----------



Complete the sentences.

There are ____ tenths and ____ hundredths.

Teddy's number is _____

Alex writes a number in a place value grid.

Ones	Tenths	Hundredths
5		

Alex divides her number by 10

Write down her answer in this place value grid.

Ones	•	Tenths	Hundredths
	•		

Use this place value grid to show the answer to 39 ÷ 100

Tens	Ones	Tenths	Hundredths

Fill in the missing numbers.

Circle how confident you feel with decimals.

I mark

2 marks

4

5

3 marks

Not

confident

confident

Very